Legislative Appropriations Request For Fiscal Years 2020 and 2021

Submitted to the

Governor's Office of Budget, Planning and Policy

And the Legislative Budget Board

By

Victoria College

August 3, 2018

Table of Contents

	Page
Certification	1
Administrator's Statement	2-4
Organizational Chart	5-29
Summaries of Request	
2.A. Summary of Base Request by Strategy	30-31
2.B Summary of Base Request by Method of Finance	32-33
2.C. Summary of Base Request by Object of Expense	34
2.F. Summary of Total request by Strategy	35-36
3.A. Strategy Request	37-43
Supporting Schedules	
Schedule 3C: Group Insurance Data Elements (Community Colleges)	44-46



j.s.

CERTIFICATE

Victoria College Agency Name

This is to certify that the information contained in the agency Legislative Appropriations Request filed with the Legislative Budget Board (LBB) and the Governor's Office Budget Division (Governor's Office) is accurate to the best of my knowledge and that the electronic submission to the LBB via the Automated Budget and Evaluation System of Texas (ABEST) and the PDF file submitted via the LBB Document Submission application are identical. Additionally, should it become likely at any time that unexpended balances will accrue for any account, the LBB and the Governor's Office will be notified in writing in accordance with Article IX, Section 7.01 (2018-19 GAA).

Chief Executive Officer or Presiding Judge

Signature

David Hinds Printed Name

President

Title

2018 с**"** August

Date

Chief Financial Officer

Newst Signature

Keith Blundell

Printed Name

Administrative Services VP of

Title

2018 с, August

Date

Board or Commission Chair

V. Bland Proctor Signatur

Printed Name

of Trustees, Chair Board Title

2018 æ, August

Date

86th Regular Session, Agency Submission, Version 1

Automated Budget and Evaluation System of Texas (ABEST)

986 Victoria College

2020-2021 Legislative Appropriation Request

VICTORIA COLLEGE BOARD OF TRUSTEES

POSITION – LENGTH OF MEMBERSHIP, DISTRICT, TERM, HOMETOWN
Mr. V. Bland Proctor, Chair – Member since 2011, District 3, term expires 2020, Victoria
Mr. Luis Guerra, Vice Chair – Member since 2008, District 2, term expires 2024, Victoria
Mr. John E. Zacek, Secretary – Member since 2016, District 4, term expires 2022, Inez
Dr. Daniel A. Cano – Member since 2016, District 5, term expires 2020, Victoria
Mrs. Catherine R. McHaney – Member since 1985, District 6, term expires 2022, Victoria
Dr. Josie Rivera – Member since 2018, District 1, term expires 2024, Victoria
Mr. Ronald B. Walker, Chair – Member since 1985, District 7, term expires 2020, Victoria

VICTORIA COLLEGE ENVIRONMENT

Vision - Our Community, Our College: Improving Lives, Strengthening Communities.

Empowering each student to achieve excellence in an environment that cultivates personal relationships among students, faculty, and staff. Being the catalyst for educational attainment, economic growth, and cultural enrichment in partnership with business, industry, community groups, and all levels of education.

Since 1925, Victoria College, a public, multipurpose community college located in Victoria, Texas, has provided high-quality, affordable education and training opportunities to citizens in this South Texas region. VC's mission is to provide educational opportunities and services for its students and the communities it serves. The college's commitment to its mission is guided by core values of integrity, respect for the unique characteristics and abilities of individuals, student achievement and success, and excellence.

Victoria College enrolls approximately 4,000 credit students each full semester, including many students who are first-generation and low-income. Nearly 34% of the student body qualifies for some form of financial aid. In addition, over 3,000 non-credit students take advantage of workforce training and personal enrichment courses each year. The service area includes 18 school districts and 23 public and private school participating in dual credit. The college utilizes traditional classroom delivery and distance education technologies, including on-line and interactive television, to provide instruction in both associate degree and certificate programs through credit and non-credit educational offerings.

Victoria is located 30 miles inland from the Gulf of Mexico on the mid-Texas Gulf Coast and serves as a regional hub for nearly 200,000 people. Victoria College's seven-county, 7,000 square-mile service area is mostly rural and is characterized by low educational attainment levels and a rapidly increasing Hispanic population. The College's service area includes Victoria, Calhoun, DeWitt, Gonzales, Jackson, Lavaca and Refugio counties where it operates one main campus, one center, two vocational nursing sites, several industrial training sites, provides customized non-credit training and adult basic education courses in numerous locations, and offers cultural enrichment opportunities.

Significant Changes in Policy or Governance

There have been no significant changes in operating policies at Victoria College, which impact this budget request. Two new Trustees were appointed since the last appropriations request. One was unopposed in the 2018 election and the other will be placed on the ballot in the 2020 regular election.

Administrator's Statement 86th Regular Session, Agency Submission, Version 1

Automated Budget and Evaluation System of Texas (ABEST)

986 Victoria College

Significant Changes in Provision of Service

Victoria College continues to focus its efforts on increasing student success through improved completion rates and streamlining student transfer from the two-year college to four-year institutions or the workforce. The college has joined the Houston Guided Pathways to Success (GPS) alliance to facilitate the Pathways Framework implementation. This framework provides students a clear, seamless path to their educational and training goals.

The VC Board of Trustees Student Success Committee has adopted several indicators, which are monitored regularly. These indicators are aligned the Texas Higher Education Coordinating Board's 60x30TX Strategic Plan. These include enrollment, learning outcomes, completion, affordability and employment.

Significant Externalities

The most recent demographic data for the service area denotes a population quickly shifting to a more diverse ethnic blend. The current population of the area is approximately 42% Hispanic, 7% Black, 2% Asian and other, and 49% White,non-Hispanic. Educational attainment levels for the area are low with only 17% of the population over the age of 25 having earned a bachelor's degree or higher in comparison to the state's rate of 28%. The average median household income for the service area is \$51,500 compared to \$55,000 for the state, and approximately 15% of the total service area population lives below the established federal poverty line. This diversified population and the increased demand for a trained and educated workforce requires a shift in program/course delivery and increased student support services. The college is committed to access and success of all students and meeting employer needs. State funding and support is essential to meeting those commitments and ensuring a sustainable workforce.

Much of the population needing the educational opportunities provided by the College are hindered by the costs associated with pursuing higher education. The college must ensure the cost to students remains affordable. In addition, while the service area covers seven counties, Victoria College's taxing district is limited to only one county, Victoria. In 2017-2018, 42% of the funds for College operations was derived from property taxes, 28% from student tuition and fees, 13% from auxiliary and other revenue, and 17% from state appropriations.

Additionally, Victoria College's service area is still feeling the impact of Hurricane Harvey. Enrollment was projected to grow 3% annually, but in the semesters following the hurricane, enrollment has continued to decrease. The service area continues to recover and a significant change in enrollment is not expected in the near future.

The college worked diligently with students during fall 2017 and spring 2018 to provide enhanced support services and essential financial aid by securing private and disaster designated grants. Nearly one hundred students received financial assistance to allow them to continue their education. Success and retention rates were very positive. Of those receiving aid in one or more semester, 19% graduated in the subsequent semester and nearly 75% enrolled in a subsequent semester. The college continues efforts to identify all students affected by the storm and provide assistance.

Purpose of any new funding requested

Victoria College respectfully supports the \$1.9 billion formula funding request submitted by the Texas Association of Community Colleges on July 24, 2018. With the additional support from the State of Texas, Victoria College will maintain its focus on increasing student success and completion and be better equipped to meet the workforce training needs of the region and the goals set forth in the 60x30TX higher education strategic plan.

Approach taken in preparing the 10% general revenue-related base reduction options and assessing the overall impact of various reduction options This is not applicable to Victoria College.

Administrator's Statement

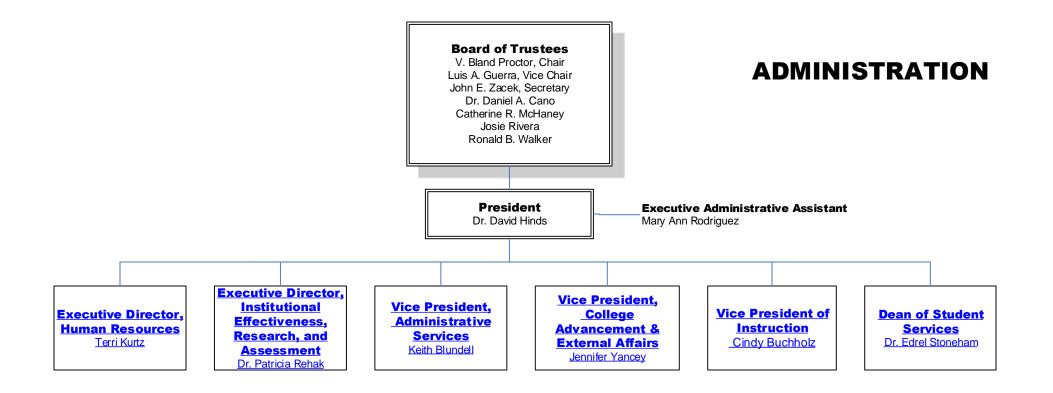
86th Regular Session, Agency Submission, Version 1

Automated Budget and Evaluation System of Texas (ABEST)

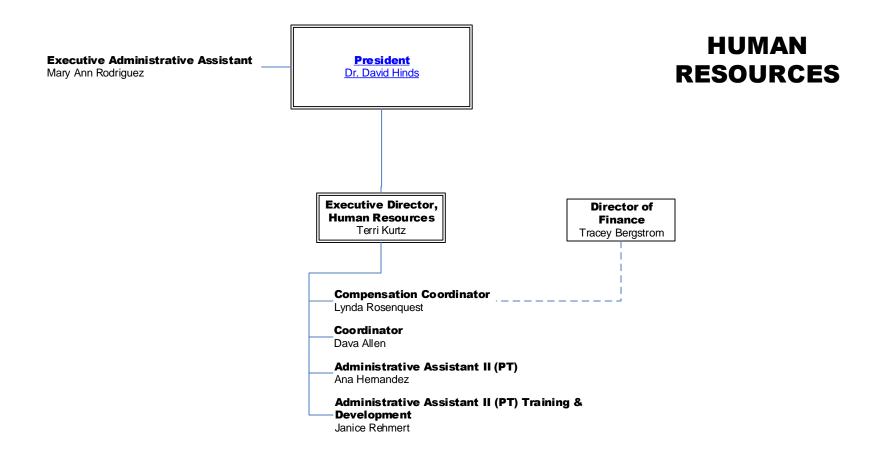
986 Victoria College

Employment Applicant Background Checks

Background checks are conducted on all security-sensitive positions as permitted by the Texas Government Code, Sec. 411.094 and Texas Education Code, Section 61.003(8), and consistent with the college's Employee Handbook. The Human Resources office conducts the background check prior to making an offer of employment.

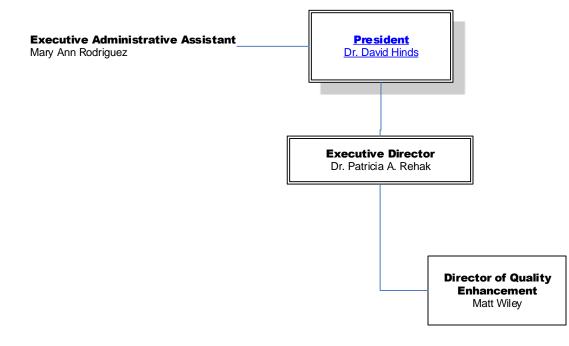




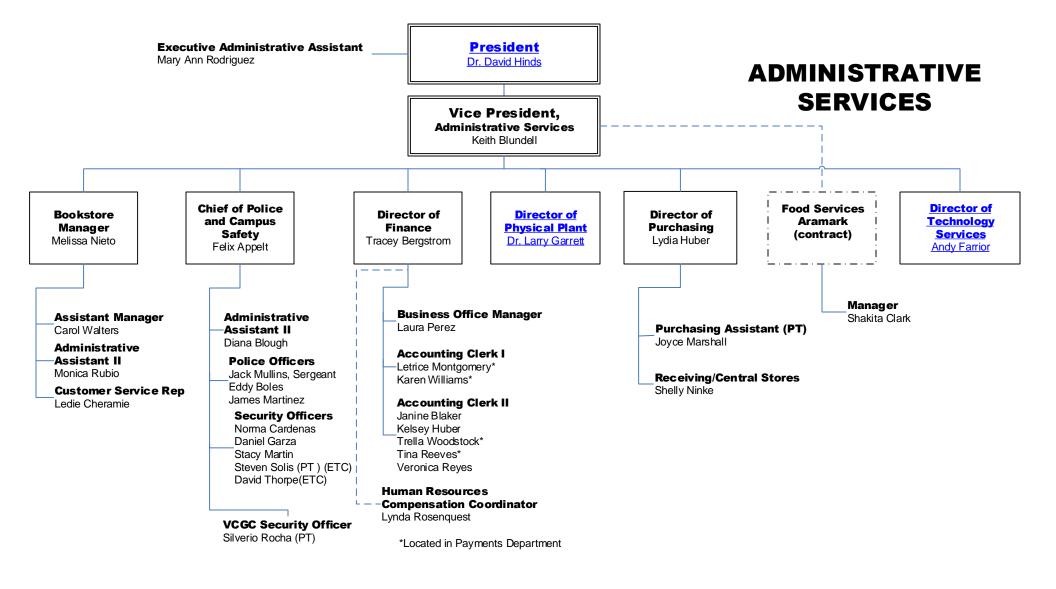




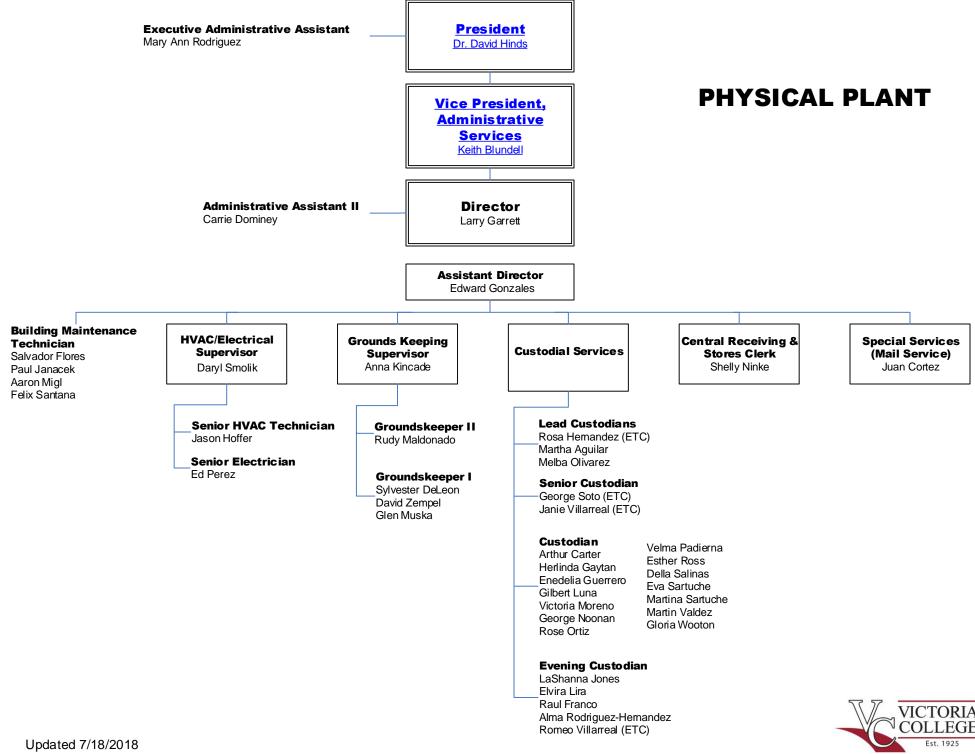
INSTITUTIONAL EFFECTIVENESS, RESEARCH AND ASSESSMENT

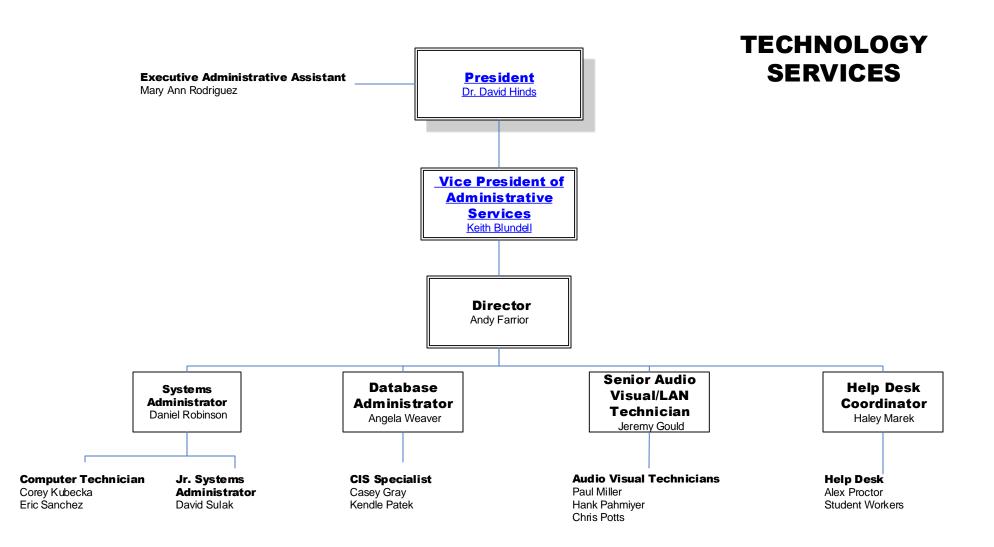




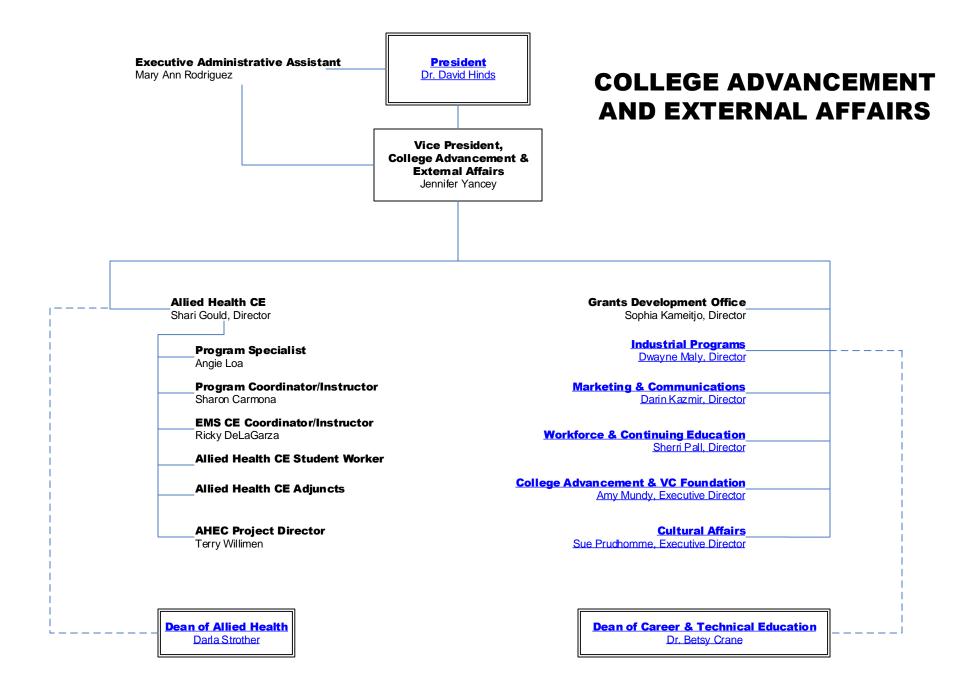






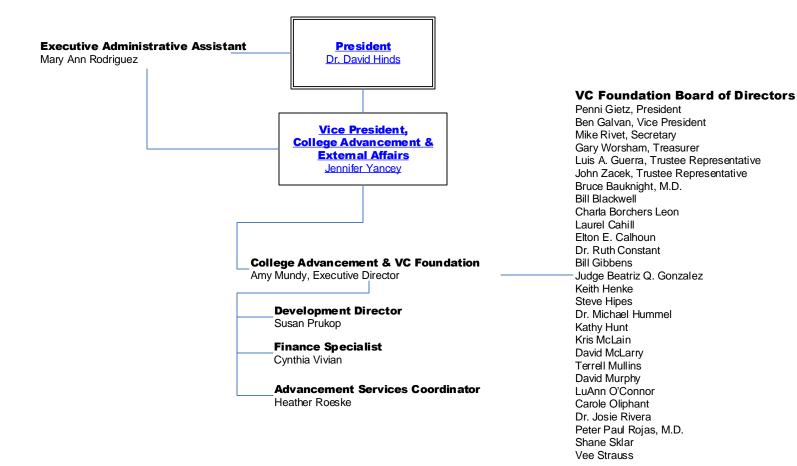








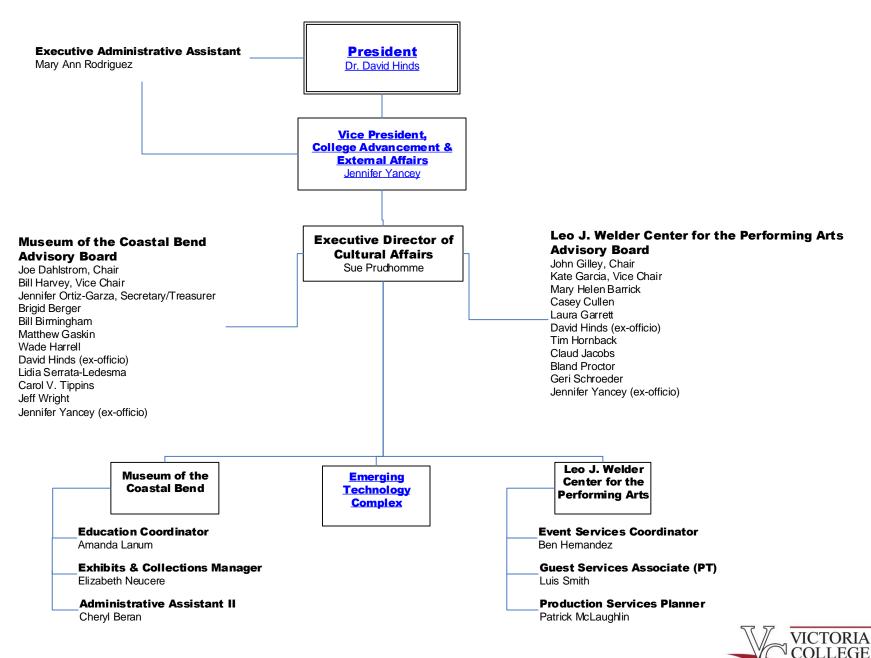
VC FOUNDATION



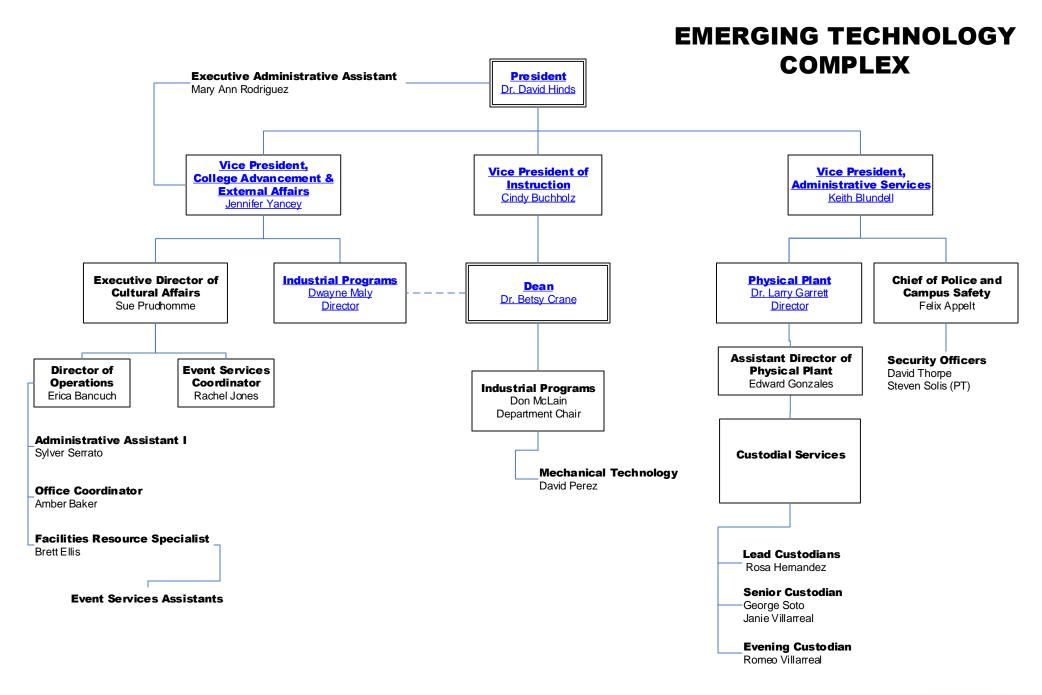




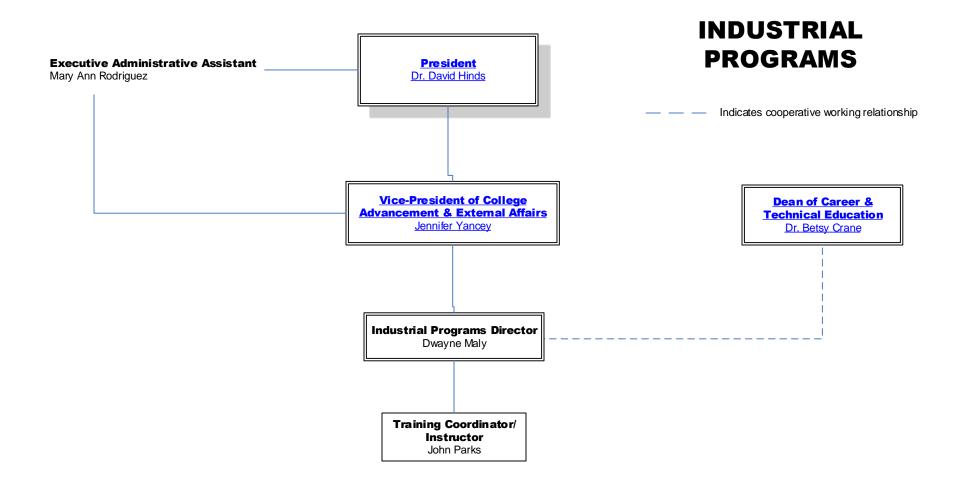
CULTURAL AFFAIRS



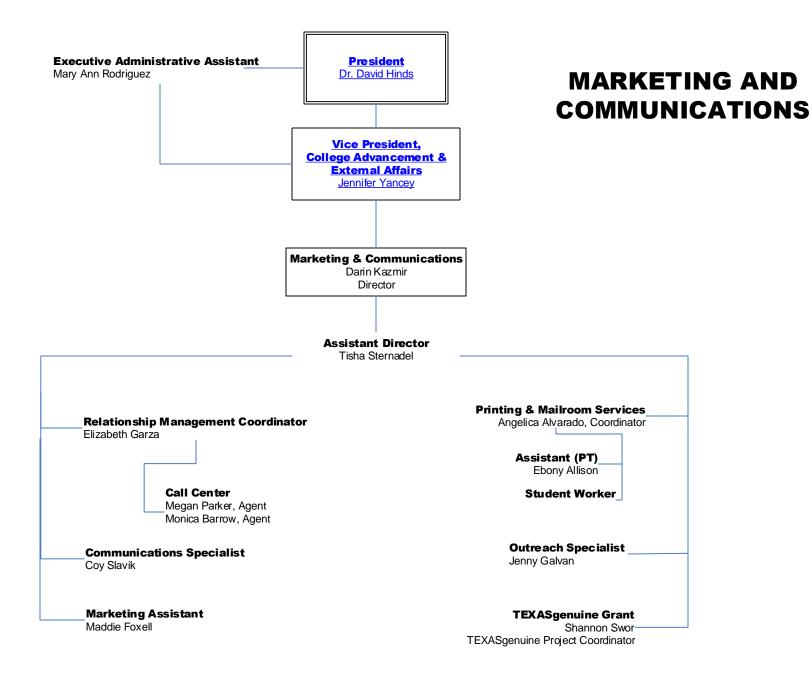
Est. 1925



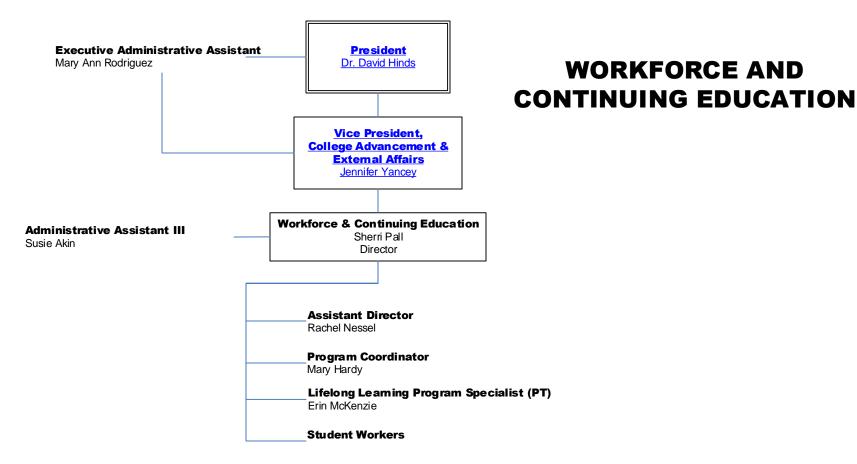




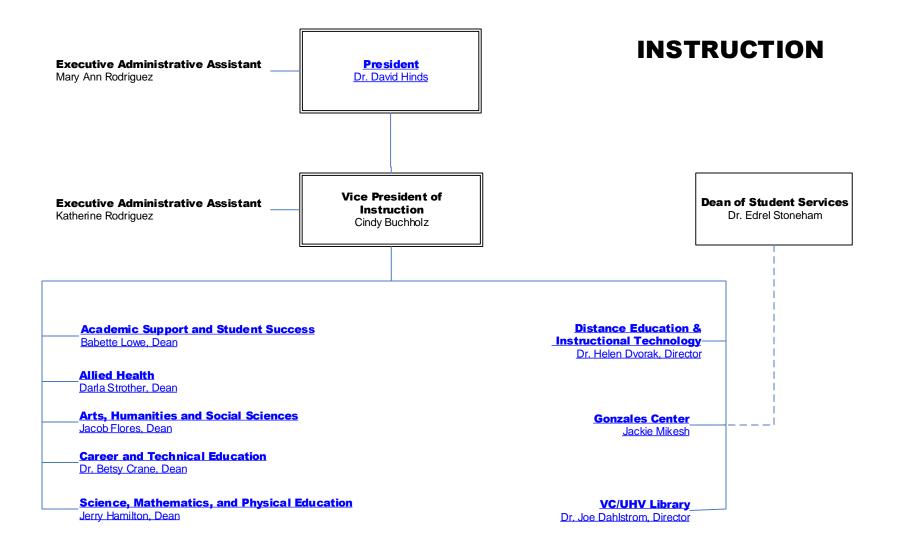




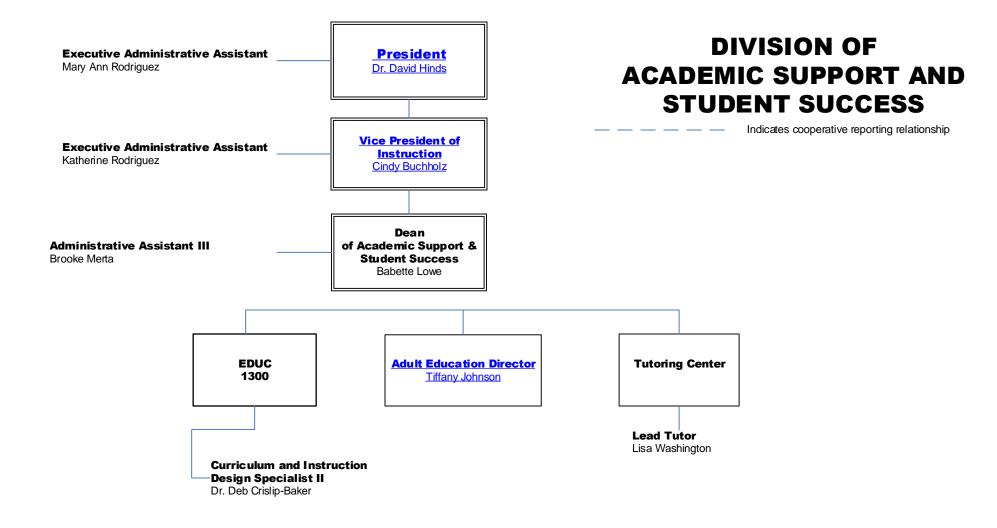




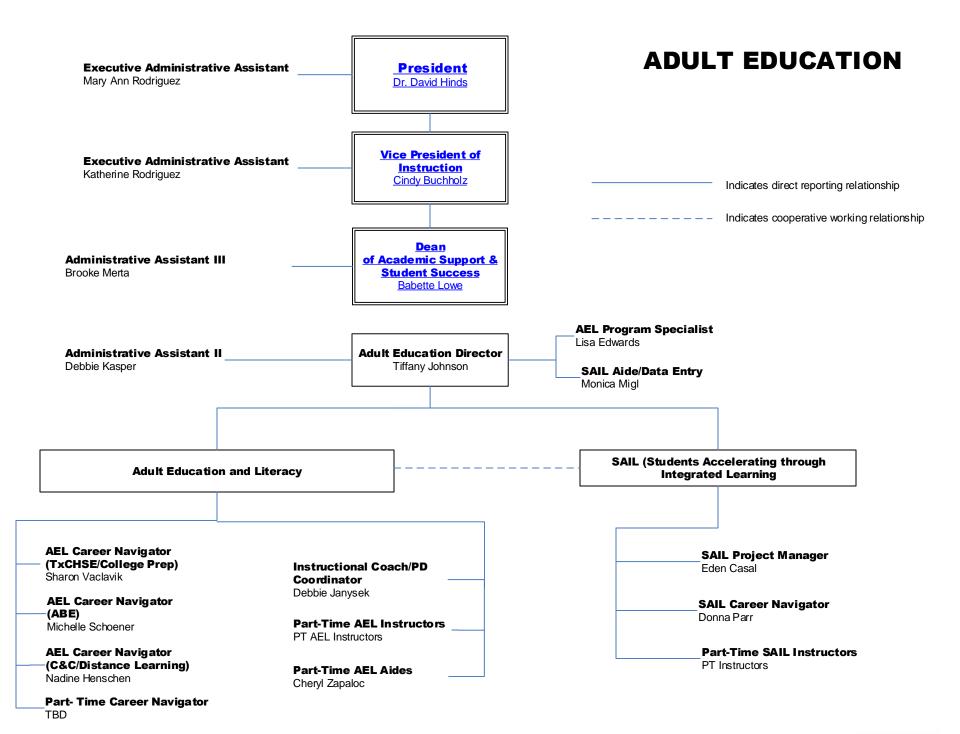




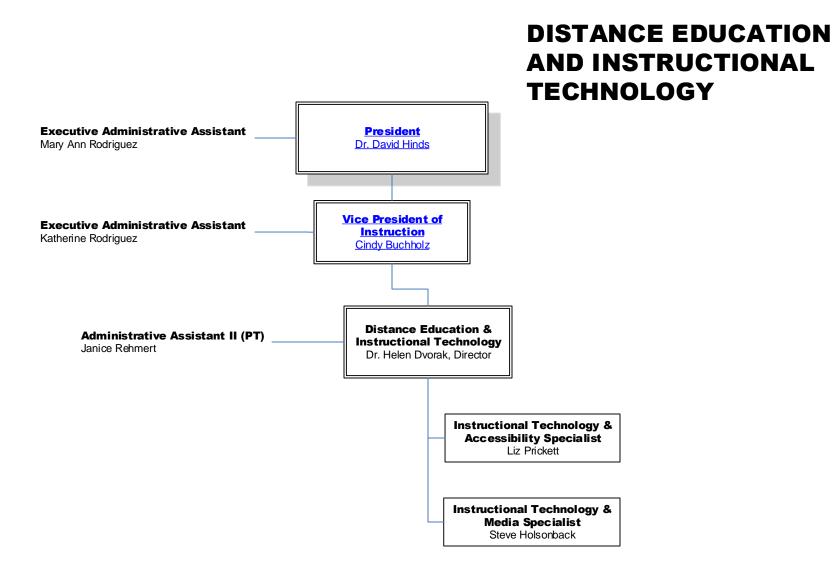




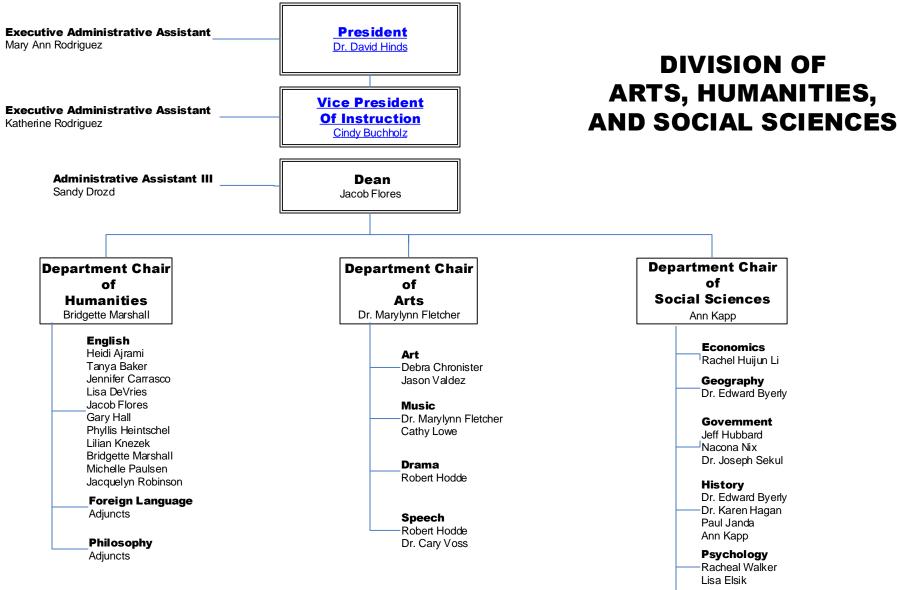




VICTORIA COLLEGE Est. 1925



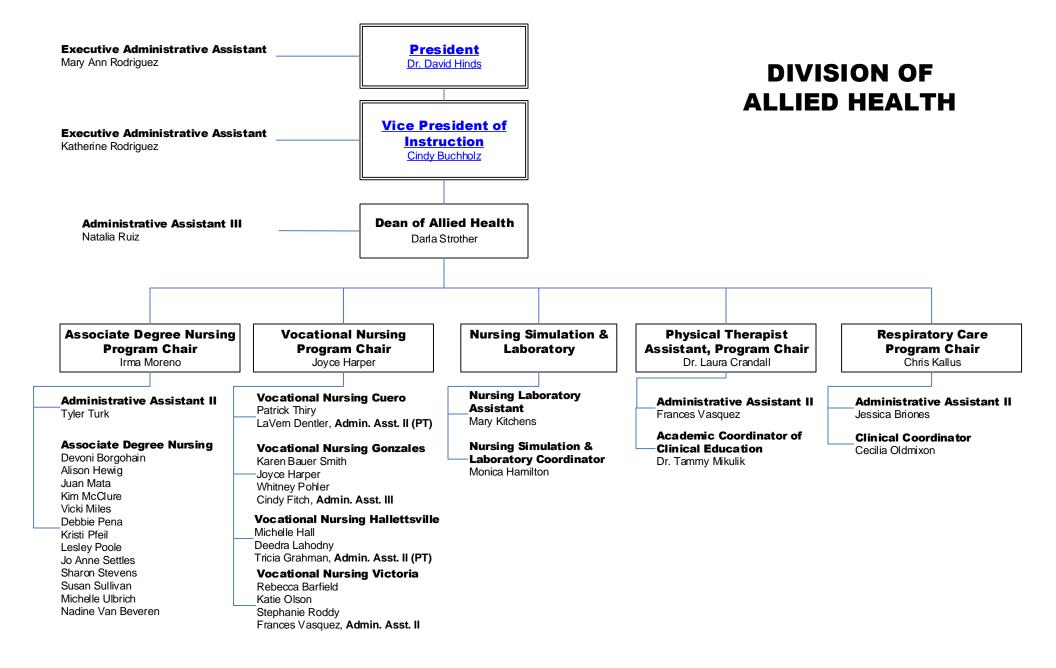




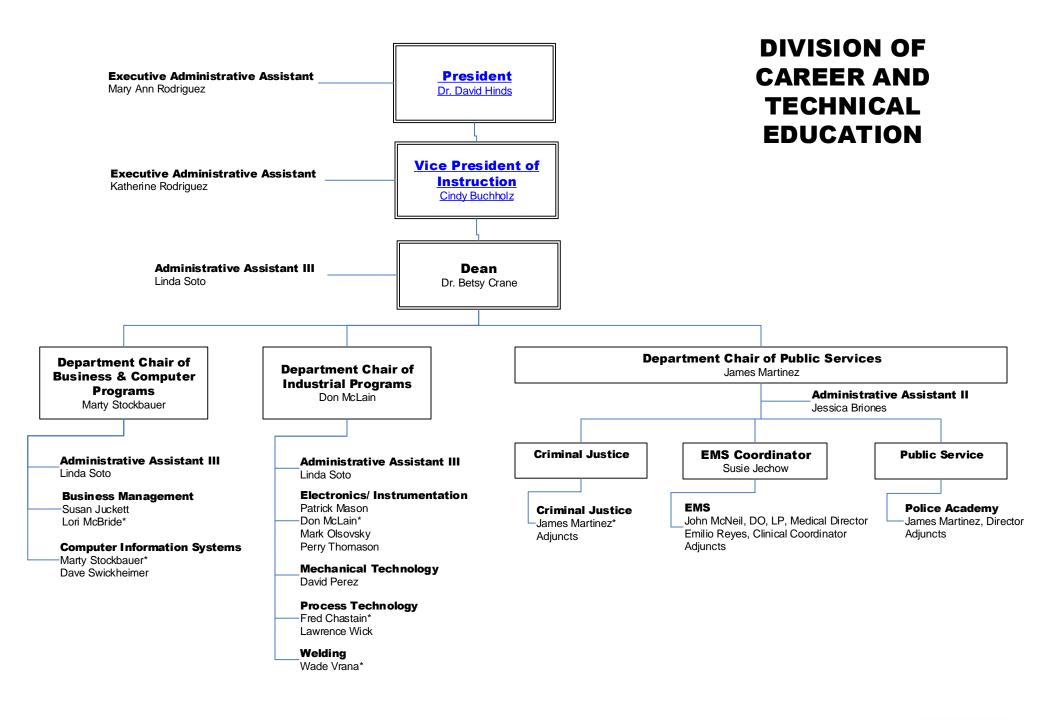
__**Sociology** Ron Smith

Interdisciplinary Studies Adjuncts



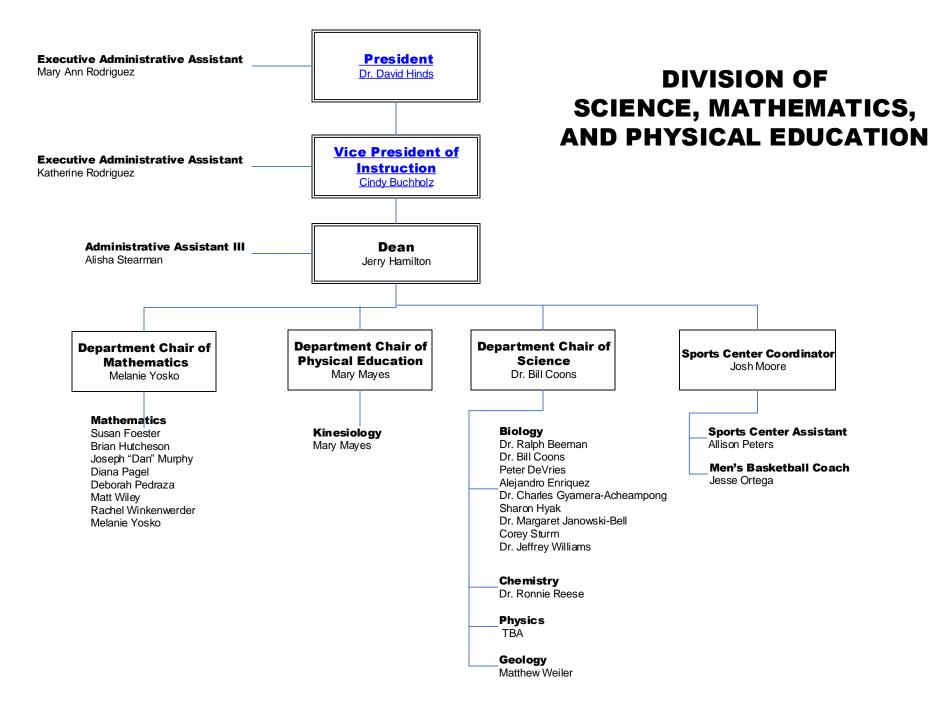




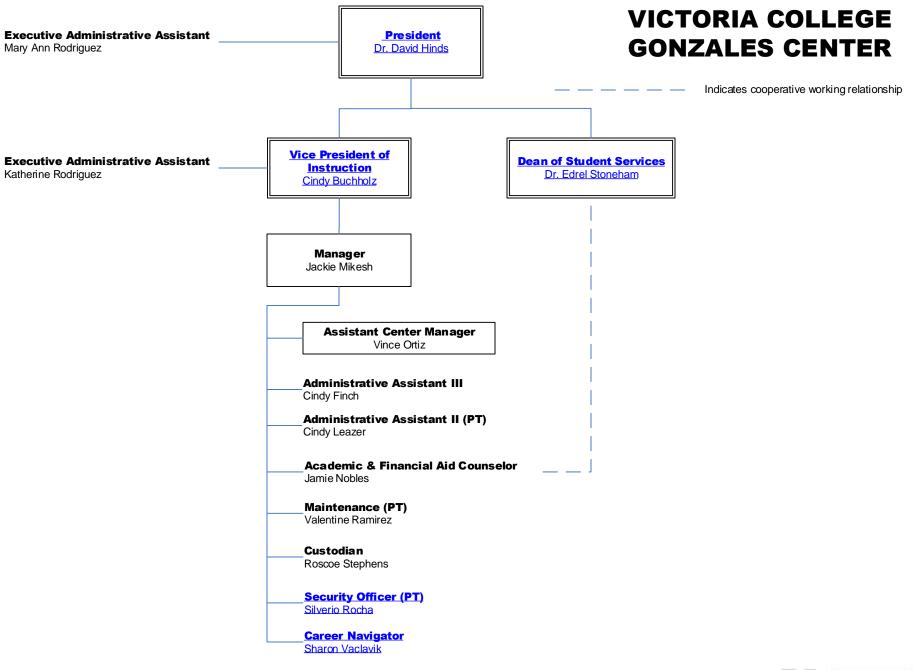


*Curriculum Coordinator — Indicates cooperative working relationship

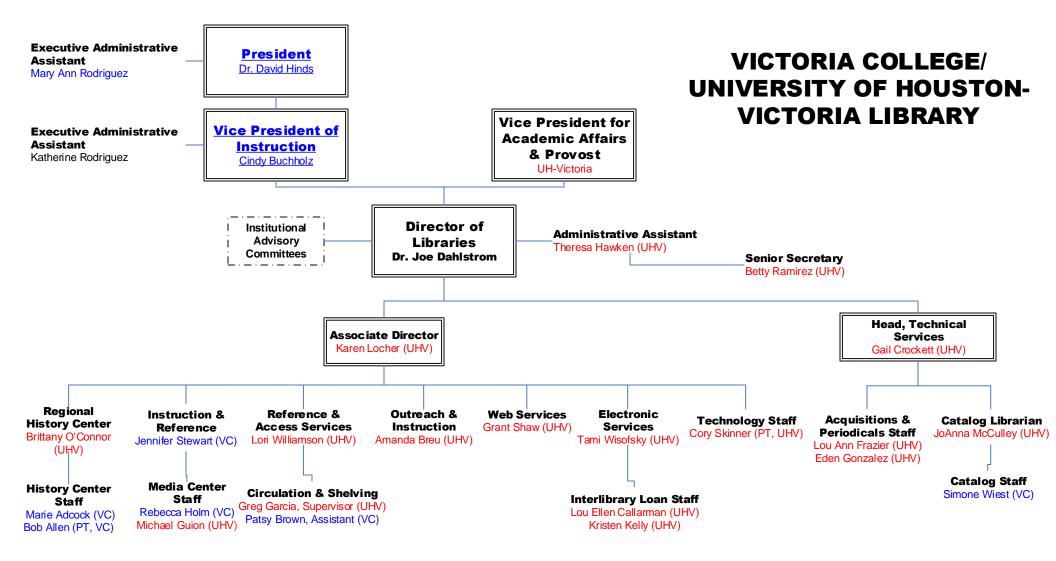








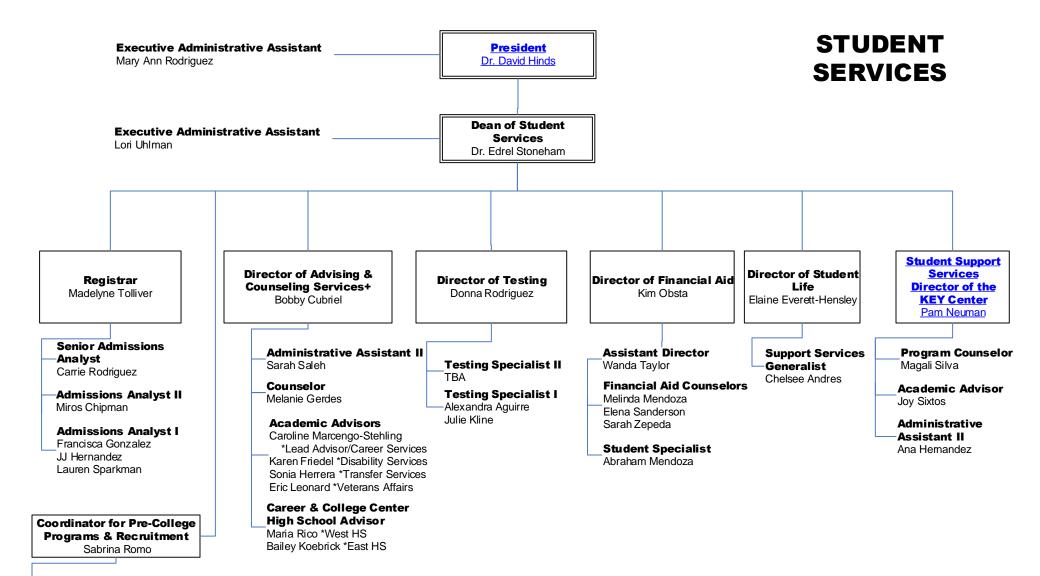




The Director is a half-time employee of both institutions.



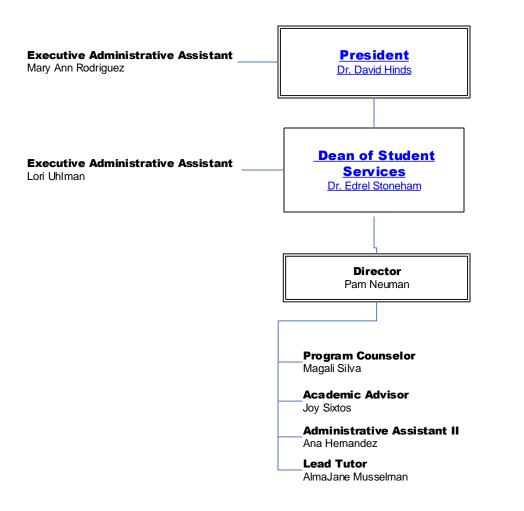
Updated 7/18/2018



College Recruitment Specialist Dayzha Wilson



+ Disability Support Services



STUDENT SERVICES KEY Center

(Funded through the Department of Education) (Sponsored by The Victoria College)



86th Regular Session, Agency Submission, Version 1

Automated Budget and Evaluation System of Texas (ABEST)

986 Victoria College

Goal / <i>Objective</i> / STRATEGY	Exp 2017	Est 2018	Bud 2019	Req 2020	Req 2021
1 Provide Instruction					
<u>1</u> Provide Administration and Instructional Services					
1 CORE OPERATIONS (1)	500,000	680,406	680,406	0	0
2 SUCCESS POINTS (1)	517,726	521,515	521,515	0	0
3 CONTACT HOUR FUNDING (1)	4,765,759	4,420,801	4,420,800	0	0
TOTAL, GOAL 1	\$5,783,485	\$5,622,722	\$5,622,721	\$0	\$0
TOTAL, AGENCY STRATEGY REQUEST	\$5,783,485	\$5,622,722	\$5,622,721	\$0	\$0
TOTAL, AGENCY RIDER APPROPRIATIONS REQUEST*				\$0	\$0
GRAND TOTAL, AGENCY REQUEST	\$5,783,485	\$5,622,722	\$5,622,721	\$0	\$0
METHOD OF FINANCING:					
General Revenue Funds:					
1 General Revenue Fund	5,783,485	5,622,722	5,622,721	0	0
SUBTOTAL	\$5,783,485	\$5,622,722	\$5,622,721	\$0	\$0
TOTAL, METHOD OF FINANCING	\$5,783,485	\$5,622,722	\$5,622,721	\$0	\$0

(1) - Formula funded strategies are not requested in 2020-21 because amounts are not determined by institutions.

2.A. Page 1 of 2

86th Regular Session, Agency Submission, Version 1

Automated Budget and Evaluation System of Texas (ABEST)

986 Victoria College

*Rider appropriations for the historical years are included in the strategy amounts.

2.A. Page 2 of 2

2.B. Summary of Base Request by Method of Finance

8/1/2018 5:11:13PM

86th Regular Session, Agency Submission, Version 1

Automated Budget and Evaluation System of Texas (ABEST)

Agency code: 986 Agency	name: Victoria Coll	ege			
METHOD OF FINANCING	Exp 2017	Est 2018	Bud 2019	Req 2020	Req 2021
<u>GENERAL REVENUE</u>					
1 General Revenue Fund REGULAR APPROPRIATIONS					
Regular Appropriations from MOF-Table (2016-17 GAA)	\$5,783,485	\$0	\$0	\$0	\$0
Comments: n/a					
Regular Appropriations from MOF-Table (2018-19 GAA)	\$0	\$5,622,722	\$5,622,721	\$0	\$0
Comments: n/a					
TOTAL, General Revenue Fund	\$5,783,485	\$5,622,722	\$5,622,721	\$0	\$0
TOTAL, ALL GENERAL REVENUE	\$5,783,485	\$5,622,722	\$5,622,721	\$0	\$0
GRAND TOTAL	\$5,783,485	\$5,622,722	\$5,622,721	\$0	\$0

FULL-TIME-EQUIVALENT POSITIONS

8/1/2018 5:11:13PM

86th Regular Session, Agency Submission, Version 1

Automated Budget and Evaluation System of Texas (ABEST)

Agency code: 986	Agency name:	Victoria College				
METHOD OF FINANCING		Exp 2017	Est 2018	Bud 2019	Req 2020	Req 2021

NUMBER OF 100% FEDERALLY FUNDED FTEs

2.C. Summary of Base Request by Object of Expense

8/1/2018 5:11:13PM

86th Regular Session, Agency Submission, Version 1 Automated Budget and Evaluation System of Texas (ABEST)

986 Victoria College							
OBJECT OF EXPENSE	Exp 2017	Est 2018	Bud 2019	BL 2020	BL 2021		
1001 SALARIES AND WAGES	\$5,783,485	\$5,622,722	\$5,622,721	\$0	\$0		
OOE Total (Excluding Riders)	\$5,783,485	\$5,622,722	\$5,622,721	\$0	\$0		
OOE Total (Riders) Grand Total	\$5,783,485	\$5,622,722	\$5,622,721	\$0	\$0		

2.F. Summary of Total Request by Strategy

96th Docular Socio . 1

DATE : 8/1/2018 TIME : 5:11:13PM

86th Regular Session, Agency Submission, Version I
Automated Budget and Evaluation System of Texas (ABEST)

Agency code: 986	Agency name:	Victoria College						
Goal/Objective/STRATEGY			Base 2020	Base 2021	Exceptional 2020	Exceptional 2021	Total Request 2020	Total Request 2021
1 Provide Instruction								
1 Provide Administration and Instruction	nal Services							
1 CORE OPERATIONS			\$0	\$0	\$0	\$0	\$0	\$0
2 SUCCESS POINTS			0	0	0	0	0	0
3 CONTACT HOUR FUNDING			0	0	0	0	0	0
TOTAL, GOAL 1			\$0	\$0	\$0	\$0	\$0	\$0
TOTAL, AGENCY STRATEGY REQUEST			\$0	\$0	\$0	\$0	\$0	\$0
TOTAL, AGENCY RIDER APPROPRIATIONS REQUEST								
GRAND TOTAL, AGENCY REQUEST			\$0	\$0	\$0	\$0	\$0	\$0

2.F. Summary of Total Request by Strategy h Regular Session Agency Submission Version 1

96th Dogular Socion Ag

DATE : 8/1/2018 TIME : 5:11:13PM

86th Regular Session, Agency Submission, Version I
Automated Budget and Evaluation System of Texas (ABEST)

Agency code: 986	Agency name:	Victoria College					
Goal/Objective/STRATEGY		Base 2020	Base 2021	Exceptional 2020	Exceptional 2021	Total Request 2020	Total Request 2021
General Revenue Funds:							
1 General Revenue Fund		\$0	\$0	\$0	\$0	\$0	\$0
		\$0	\$0	\$0	\$0	\$0	\$0
TOTAL, METHOD OF FINANCING		\$0	\$0	\$0	\$0	\$0	\$0

FULL TIME EQUIVALENT POSITIONS

Automated Budget and Evaluation System of Texas (ABEST)

986 Victoria College

GOAL:	1 Provide Instruction					
OBJECTIVE:	1 Provide Administration and Instructional Services			Service Categori	ies:	
STRATEGY:	1 Core Operations			Service: 19	Income: A.2	Age: B.3
CODE	DESCRIPTION	Exp 2017	Est 2018	Bud 2019	(1) BL 2020	(1) BL 2021
Objects of Exp	pense:					
1001 SA	LARIES AND WAGES	\$500,000	\$680,406	\$680,406	\$0	\$0
TOTAL, OBJ	ECT OF EXPENSE	\$500,000	\$680,406	\$680,406	\$0	\$0
Method of Fin	nancing:					
1 Ger	neral Revenue Fund	\$500,000	\$680,406	\$680,406	\$0	\$0
SUBTOTAL,	MOF (GENERAL REVENUE FUNDS)	\$500,000	\$680,406	\$680,406	\$0	\$0
TOTAL, MET	HOD OF FINANCE (INCLUDING RIDERS)				\$0	\$0
TOTAL, MET	THOD OF FINANCE (EXCLUDING RIDERS)	\$500,000	\$680,406	\$680,406	\$0	\$0
FULL TIME H	EQUIVALENT POSITIONS:					
STRATEGY D	DESCRIPTION AND JUSTIFICATION:					

EXTERNAL/INTERNAL FACTORS IMPACTING STRATEGY:

(1) - Formula funded strategies are not requested in 2020-21 because amounts are not determined by institutions.

3.A. Page 1 of 7

Automated Budget and Evaluation System of Texas (ABEST)

986 Victoria College GOAL: 1 Provide Instruction Service Categories: **OBJECTIVE:** 1 Provide Administration and Instructional Services STRATEGY: 1 Core Operations Service: 19 Income: A.2 Age: B.3 (1) (1) CODE DESCRIPTION Exp 2017 Est 2018 Bud 2019 BL 2020 BL 2021

EXPLANATION OF BIENNIAL CHANGE (includes Rider amounts):

STRATEGY BIENNIA	<u>L TOTAL - ALL FUNDS</u>	BIENNIAL	EXPLAN	ATION OF BIENNIAL CHANGE
Base Spending (Est 2018 + Bud 2019)	Baseline Request (BL 2020 + BL 2021)	CHANGE	\$ Amount	Explanation(s) of Amount (must specify MOFs and FTEs)
\$1,360,812	\$0	\$(1,360,812)	\$(1,360,812)	N/A - Community colleges are not required to enter 2020-2021 baseline requests.
		_	\$(1,360,812)	Total of Explanation of Biennial Change

(1) - Formula funded strategies are not requested in 2020-21 because amounts are not determined by institutions.

3.A. Page 2 of 7

Automated Budget and Evaluation System of Texas (ABEST)

986 Victoria College

GOAL:	1 Provide Instruction					
OBJECTIVE:	1 Provide Administration and Instructional Services	3		Service Categor	ies:	
STRATEGY:	2 Success Points			Service: 19	Income: A.2	Age: B.3
CODE	DESCRIPTION	Exp 2017	Est 2018	Bud 2019	(1) BL 2020	(1) BL 2021
Objects of Exp	ense:					
1001 SAI	LARIES AND WAGES	\$517,726	\$521,515	\$521,515	\$0	\$0
TOTAL, OBJI	ECT OF EXPENSE	\$517,726	\$521,515	\$521,515	\$0	\$0
Method of Fina	ancing:					
1 Gen	eral Revenue Fund	\$517,726	\$521,515	\$521,515	\$0	\$0
SUBTOTAL, I	MOF (GENERAL REVENUE FUNDS)	\$517,726	\$521,515	\$521,515	\$0	\$0
FOTAL, MET	HOD OF FINANCE (INCLUDING RIDERS)				\$0	\$0
TOTAL, MET	HOD OF FINANCE (EXCLUDING RIDERS)	\$517,726	\$521,515	\$521,515	\$0	\$0
FULL TIME E	QUIVALENT POSITIONS:					
STRATEGY D	ESCRIPTION AND JUSTIFICATION:					

EXTERNAL/INTERNAL FACTORS IMPACTING STRATEGY:

(1) - Formula funded strategies are not requested in 2020-21 because amounts are not determined by institutions.

3.A. Page 3 of 7

Automated Budget and Evaluation System of Texas (ABEST)

986 Victoria College GOAL: 1 Provide Instruction Service Categories: **OBJECTIVE:** 1 Provide Administration and Instructional Services STRATEGY: 2 Success Points Service: 19 Income: A.2 Age: B.3 (1) (1) CODE DESCRIPTION Exp 2017 Est 2018 Bud 2019 BL 2020 BL 2021

EXPLANATION OF BIENNIAL CHANGE (includes Rider amounts):

STRATEGY BIENNIA	<u>L TOTAL - ALL FUNDS</u>	BIENNIAL	EXPLAN	ATION OF BIENNIAL CHANGE
Base Spending (Est 2018 + Bud 2019)	Baseline Request (BL 2020 + BL 2021)	CHANGE	\$ Amount	Explanation(s) of Amount (must specify MOFs and FTEs)
\$1,043,030	\$0	\$(1,043,030)	\$(1,043,030)	N/A - Community colleges are not required to enter 2020-2021 baseline requests.
		_	\$(1,043,030)	Total of Explanation of Biennial Change

(1) - Formula funded strategies are not requested in 2020-21 because amounts are not determined by institutions.

3.A. Page 4 of 7

Automated Budget and Evaluation System of Texas (ABEST)

986 Victoria College

GOAL:	1	Provide Instruction					
OBJECTIVE:	1	Provide Administration and Instructional Services			Service Categori	ies:	
STRATEGY:	3	Contact Hour Funding			Service: 19	Income: A.2	Age: B.3
CODE	DESC	CRIPTION	Exp 2017	Est 2018	Bud 2019	(1) BL 2020	(1) BL 2021
Objects of Ex	pense:						
	-	AND WAGES	\$4,765,759	\$4,420,801	\$4,420,800	\$0	\$0
TOTAL, OBJ	ECT OF	EXPENSE	\$4,765,759	\$4,420,801	\$4,420,800	\$0	\$0
Method of Fin	ancing:						
1 Ger	neral Rev	enue Fund	\$4,765,759	\$4,420,801	\$4,420,800	\$0	\$0
SUBTOTAL,	MOF (G	ENERAL REVENUE FUNDS)	\$4,765,759	\$4,420,801	\$4,420,800	\$0	\$0
TOTAL, MET	THOD OI	F FINANCE (INCLUDING RIDERS)				\$0	\$0
TOTAL, MET	THOD OI	F FINANCE (EXCLUDING RIDERS)	\$4,765,759	\$4,420,801	\$4,420,800	\$0	\$0
FULL TIME I	EQUIVA	LENT POSITIONS:					
STRATEGY I	DESCRII	PTION AND JUSTIFICATION:					

EXTERNAL/INTERNAL FACTORS IMPACTING STRATEGY:

(1) - Formula funded strategies are not requested in 2020-21 because amounts are not determined by institutions.

3.A. Page 5 of 7

Automated Budget and Evaluation System of Texas (ABEST)

	986 Victoria Colleg	e			
1 Provide Instruction					
1 Provide Administration and Instructional Services			Service Categori	ies:	
3 Contact Hour Funding			Service: 19	Income: A.2	Age: B.3
DESCRIPTION	Exp 2017	Est 2018	Bud 2019	(1) BL 2020	(1) BL 2021
	 Provide Administration and Instructional Services Contact Hour Funding 	 Provide Instruction Provide Administration and Instructional Services Contact Hour Funding 	 Provide Administration and Instructional Services Contact Hour Funding 	1 Provide Instruction 1 Provide Administration and Instructional Services 3 Contact Hour Funding Service: 19	1 Provide Instruction 1 Provide Administration and Instructional Services 3 Contact Hour Funding Service: 19 Income: A.2

EXPLANATION OF BIENNIAL CHANGE (includes Rider amounts):

STRATEGY BIENNIA	<u>L TOTAL - ALL FUNDS</u>	BIENNIAL	EXPLAN	ATION OF BIENNIAL CHANGE
Base Spending (Est 2018 + Bud 2019)	Baseline Request (BL 2020 + BL 2021)	CHANGE	\$ Amount	Explanation(s) of Amount (must specify MOFs and FTEs)
\$8,841,601	\$0	\$(8,841,601)	\$(8,841,601)	N/A - Community colleges are not required to enter 2020-2021 baseline requests.
		_	\$(8,841,601)	Total of Explanation of Biennial Change

(1) - Formula funded strategies are not requested in 2020-21 because amounts are not determined by institutions.

3.A. Page 6 of 7

3.A. Strategy Request 86th Regular Session, Agency Submission, Version 1 Automated Budget and Evaluation System of Texas (ABEST)

SUMMARY TOTALS:

OBJECTS OF EXPENSE:	\$5,783,485	\$5,622,722	\$5,622,721	\$0	\$0
METHODS OF FINANCE (INCLUDING RIDERS):				\$0	\$0
METHODS OF FINANCE (EXCLUDING RIDERS):	\$5,783,485	\$5,622,722	\$5,622,721	\$0	\$0
FULL TIME EQUIVALENT POSITIONS:					

(1) - Formula funded strategies are not requested in 2020-21 because amounts are not determined by institutions.

3.A. Page 7 of 7

Schedule 3C: Group Insurance Data Elements (Community Colleges) 86th Regular Session, Agency Submission, Version 1 Automated Budget and Evaluation System of Texas (ABEST)

	986 Victoria College			
	Total I & A Enrollment	Local Non I & A	Total Enrollment	
FULL TIME ACTIVES				
la Employee Only	108	48	156	
2a Employee and Children	43	48	51	
3a Employee and Spouse	43 27	7	34	
4a Employee and Family	34	3	37	
5a Eligible, Opt Out	6	2	8	
6a Eligible, Not Enrolled	3	0	3	
Total for this Section	221	68	289	
PART TIME ACTIVES				
1b Employee Only	0	2	2	
2b Employee and Children	0	0	0	
3b Employee and Spouse	1	0	1	
4b Employee and Family	0	0	0	
5b Eligble, Opt Out	2	1	3	
6b Eligible, Not Enrolled	0	0	0	
Total for this Section	3	3	6	
Total Active Enrollment	224	71	295	

86th Regular Session, Agency Submission, Version 1

_

Automated Budget and Evaluation System of Texas (ABEST)

	986 Victoria College			
	Total I & A Enrollment	Local Non I & A	Total Enrollment	
FULL TIME RETIREES by ERS				
1c Employee Only	0	0	0	
2c Employee and Children	0	0	0	
3c Employee and Spouse	0	0	0	
4c Employee and Family	0	0	0	
5c Eligble, Opt Out	0	0	0	
6c Eligible, Not Enrolled	0	0	0	
Total for this Section	0	0	0	
PART TIME RETIREES by ERS				
1d Employee Only	0	0	0	
2d Employee and Children	0	0	0	
3d Employee and Spouse	0	0	0	
4d Employee and Family	0	0	0	
5d Eligble, Opt Out	0	0	0	
6d Eligible, Not Enrolled	0	0	0	
Total for this Section	0	0	0	
Total Retirees Enrollment	0	0	0	
TOTAL FULL TIME ENROLLMENT				
1e Employee Only	108	48	156	
2e Employee and Children	43	8	51	
3e Employee and Spouse	27	7	34	
4e Employee and Family	34	3	37	
5e Eligble, Opt Out	6	2	8	
6e Eligible, Not Enrolled	3	0	3	
Total for this Section	221	68	289	

Page 2 of 3

86th Regular Session, Agency Submission, Version 1

Automated Budget and Evaluation System of Texas (ABEST)

	986 Victoria College			
	Total I & A Enrollment	Local Non I & A	Total Enrollment	
TOTAL ENROLLMENT				
1f Employee Only	108	50	158	
2f Employee and Children	43	8	51	
3f Employee and Spouse	28	7	35	
4f Employee and Family	34	3	37	
5f Eligble, Opt Out	8	3	11	
6f Eligible, Not Enrolled	3	0	3	
Total for this Section	224	71	295	

Page 3 of 3